

HEATLESS REGENERATED ADSORPTION DRYERS ULTRAPAC 2000



Ultrapac 2000: Quality and

Adsorption Drying - why?

Compressed air is an important process and energy medium applied in almost all areas of industrial production. The atmospheric air taken in contains contaminants, dirt particles and humidity, i.e. water vapour which condensates in compressed air pipes. This condensation can lead to considerable costs (corrosion, freezing etc.). These costs can be avoided by the application of an Ultrapac 2000 dryer. This complete Ultrapac purification system includes a prefilter with automatic condensate drain, adsorption dryer and afterfilter.

The prefilter retains solids and condensate (oil/water mixture) up to a residual oil content of 0.03 mg/m³. The adsorption dryer next in line adsorbs the moisture in the compressed air up to a pressure dew-

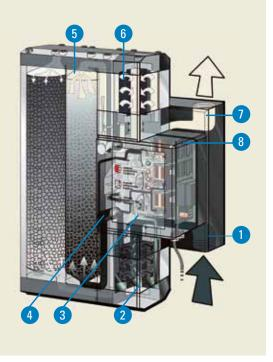


point of -40 °C. Finally, in the afterfilter, remaining particles from the drying agent are retained.

Two Ultrapac 2000 dryers installed in a bottling plant

Adsorption Dryer Ultrapac 2000

- 1 Dryer inlet
- 2 Prefilter
- 3 Condensate drain
- 4 Multifunction unit
- 5 Drying agent cartridge
- 6 Afterfilter
- 7 Dryer outlet
- 8 Processor control





Ultrapac 2000: The all-round Talent with versatile Applications

- Laser-cutting systems
- Bottling plants
- Dental laboratories
- Packaging machines
- Rail vehicles
- Optical measuring systems
- Sprinkler systems

Security in every Detail

Ultrapac 2000 Ultrapac 2000 Superplus – Quality and Safety

- Complete purification system including prefilter, afterfilter and electronic condensate drain, all components factory-assembled, minimum installation requirements.
- Drying agent in cartridges, easier service conditions, no complicated snow filling of the drying agent.
- Unique multifunction block including all mechanical and electronical components.
- Exceptionally compact, space saving design, minimum space requirements for installation.
- In case of central application, the system can be connected to a compressor in order to save regeneration air.

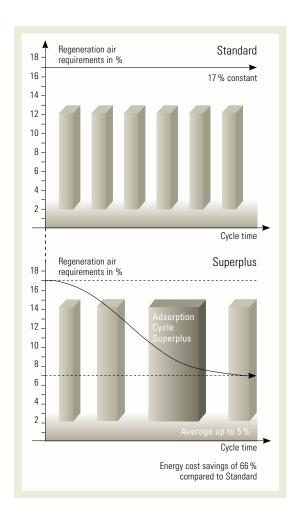
Ultrapac 2000 Superplus: The intelligent System Solution

- Load dependant control for adsorption of cycle times to the actual water load with varying inlet conditions; regeneration air can thus be saved.
- Unique self-monitoring system: the regeneration air flow rate is continuously measured and all deviations from set-points are detected at an early stage.
- Text display indicating malfunctions, service conditions and status. Available in more than 10 languages.
- Communication port for programming. Communication port for transmitting service and alarm messages.
- Economizer for determination of the optimum time for a filter element exchange.



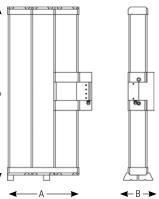
Control system — Ultrapac 2000 Superplus. Clear text display of the current operational status. Indication of the optimum and most efficient time for exchanging the drying agent cartridge. Output signal for remote monitoring.

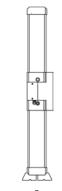




Technical Data Ultrapac 2000

Туре		Volume dimensions flow* Inlet	Compressed air consumption*	Connection	Condensate connection	Dimensions				
		m³/h				Width (A) mm	Height (C) mm	Depth (B) mm		
Mini	0005	5	0.85	1/2	6	300	343	121		
	0010	10	1.70	1/2	6	300	591	121		
	0015	15	2.55	1/2	6	300	853	121		
	0025	25	4.25	1/2	6	300	1377	121		
Midi	0035	35	5.95	1	6	531	665	195		
	0050	50	8.50	1	6	531	917	195		
	0065	65	11.05	1	6	531	1169	195		
	0800	80	13.60	1	6	531	1421	195		
	0100	100	17.00	1	6	531	1673	195		





Explanation: *related to the intake of the compressor +20 °C, 1 bar abs., at a compressed air inlet temperature of +35 °C and 7 bar g operating pressure. Pressure dewpoint: -40 °C Minimum pressure: 4 bar g. Maximum pressure: 16 bar g. Inlet temperature: min. +5 °C, max. +50 °C (dimensioning see below).

Sizing

f	4 bar (g)	5 bar (g)	6 bar (g)	7 bar (g)	8 bar (g)	9 bar (g)	10 bar (g)	11 bar (g)	12 bar (g)	13 bar (g)	14 bar (g)	15 bar (g)	16 bar (g)
25 °C	0.69	0.82	0.96	1.10	1.24	1.38	1.50	1.50	1.50	1.50	1.50	1.50	1.50
30 °C	0.69	0.82	0.96	1.10	1.24	1.38	1.50	1.50	1.50	1.50	1.50	1.50	1.50
35 °C	0.63	0.75	0.88	1.00	1.13	1.26	1.38	1.50	1.50	1.50	1.50	1.50	1.50
40 °C	0.48	0.58	0.68	0.77	0.87	0.96	1.06	1.16	1.25	1.35	1.45	1.50	1.50
45 °C	0.38	0.45	0.53	0.60	0.68	0.75	0.83	0.90	0.98	1.05	1.13	1.20	1.28
50 °C	0.30	0.36	0.42	0.48	0.54	0.60	0.66	0.72	0.78	0.84	0.90	0.96	1.02

Example: $\dot{V}_{nom} = 22 \text{ m}^3/\text{h}$, Inlet temperature = 30 °C, Operating pressure = 10 bar (g)

 $V_{corr} = 22 \text{ Nm}^3/h = 14,66 \text{ Nm}^3/h$

1,50 Calculated dryer size: Ultrapac 2000, Type 0015



Compressed Air Filtration · Filters for Sterile Air, Steam and Liquids · Refrigerant Process Air and Gas Processing



Total Filtration Management

Donaldson offers a wide variety of solutions to reduce your energy costs, improve your productivity, guarantee production quality and help protect the environment.

Total Filtration Service

A compressive range of services especially designed to keep your production at peak performance and at the lowest total cost of ownership.

Please contact us: Donaldson Europe B.V.B.A. Research Park Building No. 1303 · Interleuvenlaan 1 B-3001 Leuven · Belgium Phone +32(0)16 38 38 11 · Fax +32(0)16 40 00 77 CAP-europe@donaldson.com · www.donaldson.com